

Ridership Stats:

TARTA Fixed**	Flex Riders	Flex Trips	TARPS Riders*	TARPS Trips*
188,643	4,845	4,528	23,048	17,383
+15,850 (+9%)	+401 (+9%)	+404 (+10%)	+1,672 (+8%)	+1,597 (+10%)
157,505	2,713	2,596	22,214	16,721
7,007	173	163	n/a	786
	Fixed** 188,643 +15,850 (+9%) 157,505	Fixed** Riders 188,643 4,845 +15,850 +401 (+9%) 2,713	Fixed** Riders Trips 188,643 4,845 4,528 +15,850 +401 +404 (+9%) 2,713 2,596	Fixed** Riders Trips Riders* 188,643 4,845 4,528 23,048 +15,850 (+9%) +401 (+9%) +404 (+10%) +1,672 (+8%) 157,505 2,713 2,596 22,214

*Includes TARPS, VIA, MN, TLC - 60% TARPS)

** Fixed route totals include Flex

ADA Applications - TARPS

	New	Recert	Baby & Me
Totals	80	58	17
Difference from Sept.	+9	+18	+5

Fixed Route Top Performers

Route #	October Riders	Difference From Sept	Weekday Average
2	26,965	+3,697 (+16%)	1,021
5	17,435	+1,455 (+9%)	651
19	17,178	+2,555 (+17%)	672
31	14,860	+689 (+5%)	553

Reduced Fare Applications - October

Received	76
Completed	70 (92%)
Pending	6



October 2024



Ridership by Area

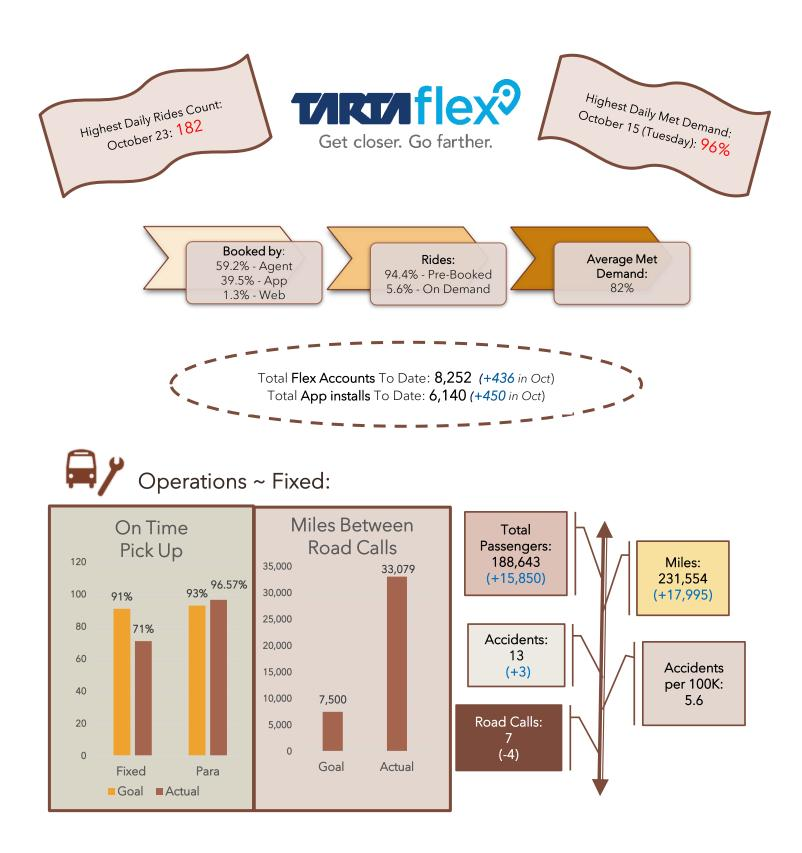
January	~	October 2024
---------	---	--------------

	Fixed Route Lines				
Route	Fixed Route Lines Description	Riders	Pickup Zipcode	TARTA MOVE City	Trips
2	Flower Hospital via Toledo Hospital to Oregon	211,996	43615	נו זע Toledo/Ottawa Hills/Sylvania Township	23,221
2 5	Flower Hospital Via Toledo Hospital to Oregon Flower Hospital/ Walmart via Dorr	150,625	43613	Toledo/Ottawa Hills/Sylvania Township	19,410
31	UTMC or Maumee via Glendale	140,415	43614	Toledo	
			43607	Toledo Toledo/Ottawa Hills	17,362
19	Franklin Park Mall via Cherry/ Sylvania Ave	140,198			12,142
32	Holland/Spring Meadows via South/Airport	98,516	43613	Toledo	10,154
15	Meijer Alexis via Suder or Summit	91,040	43612	Toledo	9,860
22	Franklin Park Mall/ UT Campus/Bancroft	83,625	43537	Maumee	9,533
17	Miracle Mile-LeGrange/Bennett or Eleanor	80,660	43623	Sylvania Township/Toledo	8,739
16	Meijer Alexis via Manhattan	77,623	43609	Toledo	8,298
14	Hollywood Casino/East Broadway	77,288	43604	Toledo	8,175
26	Miracle Mile via Berdan or Lewis	75,662	43560	Sylvania	7,564
20	Franklin Park Mall or Meijer via Central Ave	74,305	43608	Toledo	5,567
10	Rossford Meijer/Amazon via Hollywood Casino	72,343	43605	Toledo/Oregon/Northwood	5,107
27	Walmart or South Ave via Nebraska or Hill	68,556	43611	Toledo	3,817
33	UTMC Via Indiana/Junction/Arlington	51,001	43620	Toledo	3,299
34	UTMC via western/Detroit/Byrne	48,633	43617	Sylvania Township/Toledo	1,803
12	Birmingham via Main/Starr/Front	48,479	43616	Toledo/Oregon	1,753
3	Franklin Park Mall/ VA Clinic Crosstown	29,205	43460	Rossford	1,552
52	Franklin Park Mall-Secor	12,733	43528	Sylvania/Holland	1,503
51	Franklin Park Mall-Talmadge (ended Jan. 6)	109	43610	Toledo	1,437
			43551	Rossford/Perrysburg	295
			43566	Waterville	200
			43619	Toledo/Oregon/Northwood	20
			48182	Monroe County, MI	1
			43659	Toledo	1
			43542	Monclova	-
		1,633,012			160,813





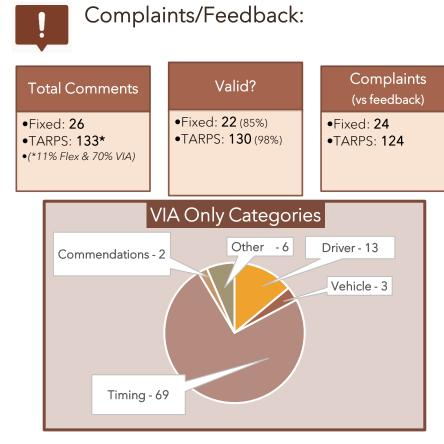


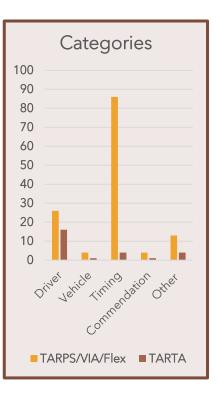




Monthly Recap

October 2024





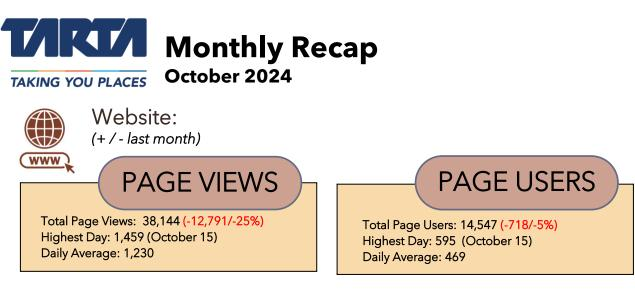
Social Media Impacts: (+ / - last month)

X	49 Total Posts (+3/+6)	4,140 Impressions* (+1,350/+48%)	126 Engagements** (+48/+61%)	23 Post Link Clicks (+18/+30%) 0 New Followers
f	54 Total Posts (-4/-7%)	39,600 Impressions (+20K/+106%)	2,070 Engagements (+520/+34%)	484 Video Views 13 New Followers
Ø	67 Total Posts (-48/-42%)	3,860 Impressions (-2.8K/-42%)	296 Engagements (-121/-59%)	10 New Followers
in	44 Total Posts (+1/+2%)	7,320 Impressions (+1,760/+32%)	1,130 Engagements (+206/+22%)	780 Post Link Clicks (+112/+17%) 11 New Followers

Note: Social Media Impacts are now based on data and reports we obtain via our subscription with Meltwater.

*Impression= Total number of times the media object has been seen

**Engagement= Total number of times users liked, commented, and saved the posts





- Email Outreach:
 - o October 9: Week Without Driving Open Rate 25%/Click Rate 1%
 - o October 10: Community Update Invite Open Rate 20%/Click Rate 1%
 - o October 17: Community Update Invite Open Rate 17%/Click Rate 1%
 - o October 24: Community Update Invite Open Rate 21%/Click Rate 1%
 - October 30: Walleye Shuttle Open Rate 19%/Click Rate 1%
 - o October 31: TARTA Newsletter Open Rate 18%/Click Rate 1%
- Paid Advertisements:

0

0

- o Facebook
 - Community Update
 - Franklin Park Mall
 - Wall/Banner outside cinema
- o Toledo NAACP
 - Freedom Fund Program Full page
- o Toledo Streets
 - General Service Full page
 - WTVG
 - Walleye Shuttle



Media Coverage Report:

(Compiled in-house)

Date	What	Where
10/7/24	TARTA Becomes Fully Staffed After Graduating 19 New Drivers	WTOL
10/7/24	Emergency Services, TARTA navigate Trickey Construction in Toledo	WTOL
10/7/24	Brightside, Graduation	WTVG
10/11/24	DeWine Announces \$23 Million in Funding for Urban Transit	WTOL
10/15/24	TARTA To Operate Walleye Shuttles to Home Hockey Games	The Blade
10/16/24	TARTA Brings Back Walleye Shuttle for Saturday Games	OurSportsCentral



Monthly Recap

TAKING YOU PLACES

Date	What	Where
10/16/24	Walley Shuttle Returns for Saturday Games	Hockey News
10/17/24	TARTA Offering Free Rides to the Polls on Election Day	WTOL
10/17/24	TARTA Offering Free Rides to the Polls on Election Day	WTVG
10/17/24	TARTA To Offer Free Rides on Election Day	The Blade
10/19/24	Toledo's Bus System Wants To Provide An Alternative To Car Culture. Is It Working?	MidStory
10/20/24	Healthcare Advocate, Leader of Pathways Retiring After 38 Years	The Blade
10/24/24	Huron Street Switches to Two-Way, Has Speed Limit Reduced	WTOL
10/25/24	Broadway Residents and Business Owners Complain About Construction	The Blade
10/28/24	TARTA Offers Ride to Pools	Toledo Free Press



Community Events/Press Conferences/Special Events:

September 28-October 2 - APTA TRANSform Conference ~ Laura Koprowski, Ursula Barrera-Richards and James Karasek attending

September 30 (through October 6) - Week Without Driving Challenge

- October 3 Health Fair at Sylvania Senior Center
- October 4 Toledo Zoo Sensory Friendly Tour
- October 5 Monclova Township Open House
- October 7 Fixed Line Graduation Ceremony with Congresswoman Marcy Kaptur
- October 8 & 9 Ohio Transportation Engineering Conference (OTEC) -
- October 8,9,10 Next Step Expo
- October 9 Customer Advisory Committee Meeting
- October 10 Lucas County Transition Services Family Fun Night
- October 15 Walleye Shuttle Press Conference
- October 15 Lucas County Board of Development Disabilities Trunk or Treat
- October 21 Alliance of Informed Citizens of NW Ohio Senior Fall Seminar
- October 21-25 Transit Labor Exchange ~ Ursula Barrera-Richards attending
- October 27 Rossford Halloween Parade

HUB OF Hope Hub of Hope Events:

October 16 - Toledo Lucas County Public Library - Ready to Read

- October 17 Sun Federal Credit Union
- October 23 Oak Street Health
- October 24 Anthem Medicaid



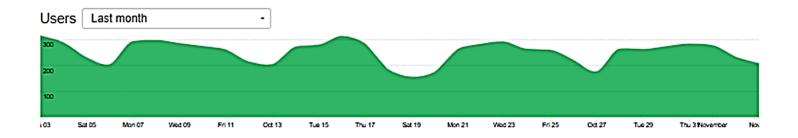


Transit Apps

As of November 4, 2024 for October 2024:

	Yesterday	Last 7 days	Last 4 weeks
Downloads	22 +144.44%	106 +20.45%	377
Users	209 +17.42%	770 +4.76%	1,523
Sessions	1,095 +21.40%	9,720 +0.44%	39,385
Sessions / users	5.239 +3.39%	12.623 -4.12%	25.860







Most Popular Lines Viewed:

Line	Views 🗸	Clicks	
2 Flower Hospital-Oregon	15,662	2,327	
19 Franklin Park Mall via Sylvania Ave	13,548	1,037	
22 Franklin Park Mall via Bancroft	13,430	1,126	
31 Detour UTMC via Glendale	13,110	1,321	
26 Miracle Mile via Douglas	12,685	1,005	
20 Franklin Park via Central / Franklin	12,675	651	
5 Detour Flower Hospital via Dorr St.	12,364	1,101	
32 Detour Holland / Spring Meadows via S / Airport	12,251	1,227	
33 UTMC via Indiana / Junction / Detroit	11,496	777	
17 Detour Miracle Mile via Lagrange / Bennett	11,492	806	
27 Detour Central Walmart via Hill	11,443	495	
34 Detour UTMC via Western / Detroit / Byrne	11,437	575	
3 Franklin Park Mall via VA Clinic	9,218	761	
16 Meijer Alexis via Manhattan	7,488	506	
12 Birmingham via Main / Starr / Front	7,282	384	
14 Hollywood Casino / East Broadway	7,010	517	
15 Meijer Alexis via Suder	6,925	843	
52 Detour Franklin Pk Mall via Tremainsville	6,672	158	
10 Rossford Meijer via Amazon Rossford	3,831	356	